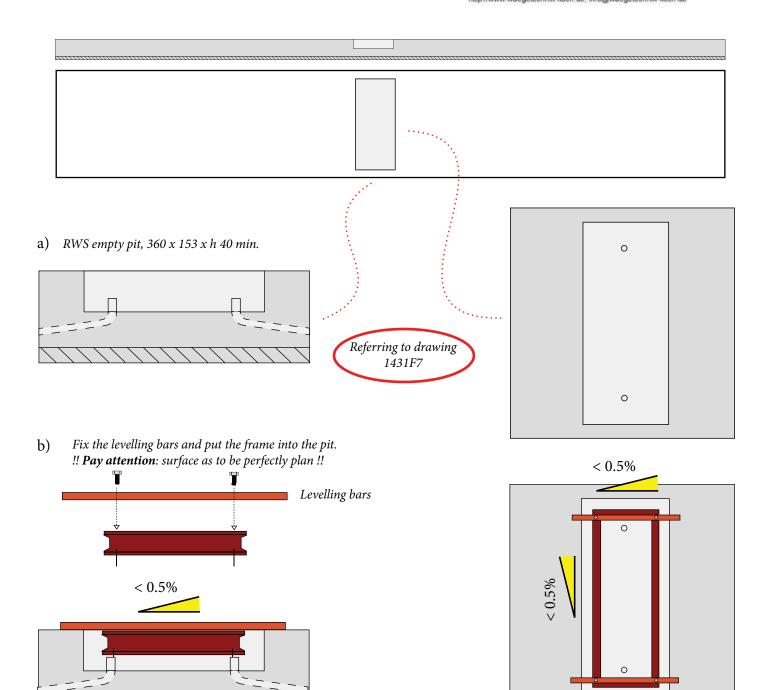
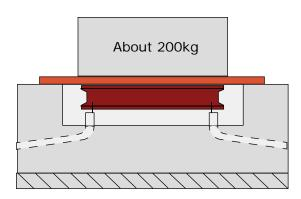


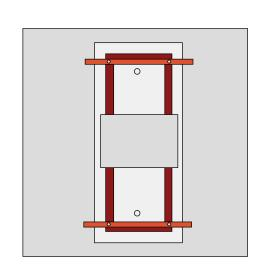
## **RWSCP** installing procedure

Helga B. Koch & Günter Koch GbR, Dorfstraße 7, 94486 Osterhofen-Gergweis, Tel. 08547 - 914232, Fax 08547 - 914233 http://www.waegetechnik-koch.de, info@waegetechnik-koch.de

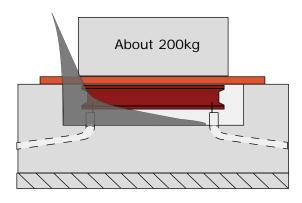


c) Weight to keep on the pit frame until the concrete will be ready. It avoids the frame movements during the installation.

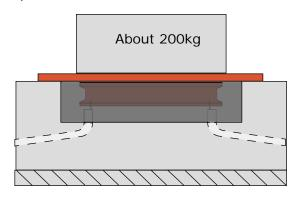




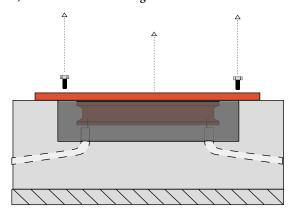
d) Lay the concrete into the pit



e) Whait until cocrete is ready



f) Remove the levelling bars



g) Install the RWS scale into the frame and close the manholes

